

MDH series

Maximum working pressure up to 1 MPa (10 bar) - Flow rate up to 500 l/min



Description Technical data

Return filter

Maximum working pressure up to 1 MPa (10 bar) Flow rate up to 500 l/min

MDH, is a technically advanced filtration product line for efficient and compact, hydraulic reservoir management. Designed to ensure overall system cleanliness, the filters are either installed in a semi immersed or fully immersed position. This new design reduces the volume of the air coming into the tank space and dramatically reduces the velocity of the air through the filter which in turn allows the separation of the air from the fluid. This insures that the system is protected against the effects caused by air contamination such as incorrect system response, cavitation, foaming and fluid degradation. The filtration from inside to outside allows for a cleaner filter element replacement which insures that any contaminated fluid remains within the used filter element.

Available features:

- Female threaded connections up to 1 1/2" and flanged connections up to 1 1/2", for a maximum flow rate of 500 l/min
- Multiple connections, to connect several return lines or drains
- Fine filtration rating, to get a good cleanliness level into the reservoir
- Bypass valve, to relieve excessive pressure drop across the filter media
- Flat Seal to suit a variety of reservoir surfaces
- Oil dipstick, to easily check the level of the fluid into the reservoir (separate item)
- Anti-drain membrane, to reduce the volume of air coming to the tank
- Optimized flow path, to reduce the speed of the fluid through the filter
- Diffuser with optimized output, to promote the air separation and to reduce the risk of foaming and noise
- Optional filler plug, to fill cleaned fluid into the tank without an additional plug
- Visual, electrical and electronic clogging indicators and differential pressure clogging indicators

Common applications:

Heavy duty industrial equipment Large mobile machines with limited space for the tank

Filter housing materials

- Head and cover:- Anti-drain membrane:- Diffuser:AlSI 430

- Valve: Polyamide / Steel

Bypass valve

- Opening pressure 175 kPa (1.75 bar) $\pm 10\%$
- Opening pressure 300 kPa (3 bar) ±10%

Δp element type

- Microfibre filter elements series DH: 10 bar
- Fluid flow through the filter element from IN to OUT

Seals

- Standard NBR series A
- Optional FPM series V

Temperature

From -25 °C to +110 °C

Note

MDH filters are provided for vertical mounting

Weights [kg] and volumes [dm3]

Filter series	Weights [kg]	Volumes [dm³]		
	Length 2 4	Length 2 4		
MDH 250	3.80 4.55	4.65 6.90		







FILTER ASSEMBLY SIZING Flow rates [I/min]

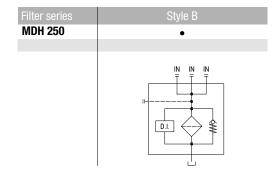
Filter series	Length	A03	A06	A10	A16	A25	M25 M60 M90	P10	P25	
MDH 3E0	2	134	120	244	255	303	480	326	370	
MDH 250	4	217	256	338	419	487	465	437	694	

Maximum flow rate for a complete return filter with a pressure drop $\Delta p = 0.5$ bar.

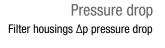
The reference fluid has a kinematic viscosity of 30 mm²/s (cSt) and a density of 0.86 kg/dm³.

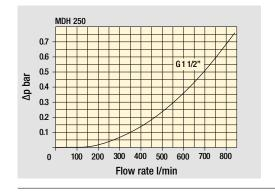
For different pressure drop or fluid viscosity we recommend to use our selection software available on www.mpfiltri.com.

You can also calculate the right size using the formulas present on the FILTER SIZING paragraph at the beginning of the full catalogue or at the beginning of the filter family brochure. Please, contact our Sales Department for further additional information.

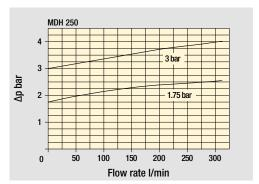


Hydraulic symbols





Bypass valve pressure drop




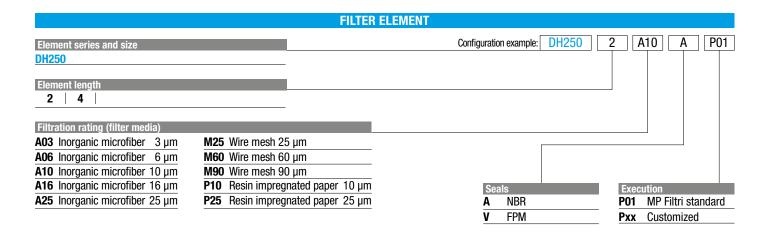
The curves are plotted using mineral oil with density of 0.86 kg/dm³ in compliance with ISO 3968. Δp varies proportionally with density.





Designation & Ordering code





	See page	710-711			
BVA	Axial pressure gauge	BEA	Electrical pressure indicator		
BVR	Radial pressure gauge	BEM	Electrical pressure indicator		
BVP	Visual pressure indicator with automatic reset	BLA	Electrical / visual pressure indicator		
BVQ	BVQ Visual pressure indicator with manual reset		DES Electrical differential pressure indicator		
		DVS	Visual differential pressure indicator		

PLUGS

See page 737

T4 Plug

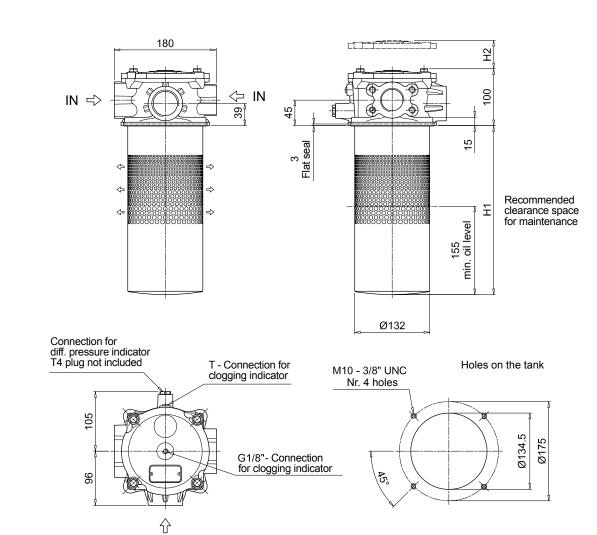




Dimensions

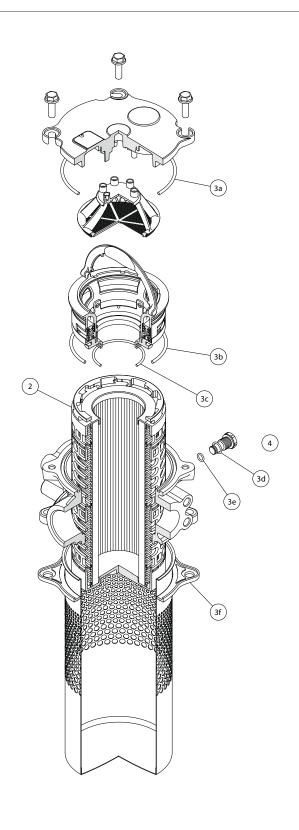
MDH250							
H1	H2						
[mm]	[mm]						
300	380						
485	565						
	H1 [mm] 300						

Connections	T
Α	G 1/8"
B-C	1/8" NPT



IN

Order number for spare parts



	Q.ty: 1 pc.	Q.ty: 1 pc.		Q.ty: 1 pc.
Item:	2	3	(3a ÷ 3f)	4
Filter series	Filter element	Seal Kit code number NBR FPM		Indicator connection plug NBR
MDH 250	See order table	02050850	02050851	T4A

204

